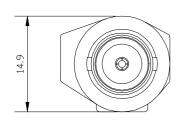
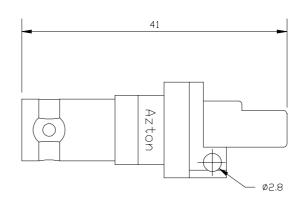
Balun, 75/120**W**, 2-8Mbit/s, E1 & E2 BNC (f) to 3 Pole IDC







OPERATING CONDITIONS

Matching Impedance: 75 ohm unbalanced coaxial to 120 ohm balanced twisted pair Bit Rate: 2Mbit/s (E1) and 8Mbit/s (E2) per ITU-T G.703 Line Code Signal Level: 2.37V nominal peak voltage at the coaxial end per G.703

Working Temperature: -30°C to 75°C

ELECTRICAL SPECIFICATIONS

Insertion Loss: < 0.15dB from 51kHz to 3.072MHz (E1) and

< 0.20dB from 211kHz to 12.673MHz (E2) in both directions

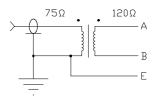
e-mail: interface@azton.com

Return Loss: Exceeds G.703 requirements in both directions

> 26dB from 51kHz to 3.072MHz (E1) and > 26dB from 211kHz to 12.673MHz (E2)

Pulse Shape: Exceeds G.703 requirements for 2Mbit/s and 8Mbit/s Cross Talk: > 70dB from 51kHz to 12.673MHz, 2 baluns 20mm apart

Isolation Voltage: > 250V DC for 1 minute



MECHANICAL SPECIFICATIONS

Coaxial Connector: BNC female to IEC 169-8

Body: Brass, Plated Cu/Ni5b and Cu/Ni2/Sn5 Pin: Phosphor Bronze, Plated Cu/Ni5/Au1.25

Insulator: Teflon

Mating Cycles: 500min

IDC Connector: Wire: Conductor Ø 0.4 to 0.65mm, Insulation Ø 0.7 to 1.4mm

Contacts: Silver Plated Moulding: Polyester White Mating Cycles: 50min

Mouldings: Noryl Black

TERMINATION

IDC: Krone Connection Tool 6089 2 003-00 or 6417 2 055-01